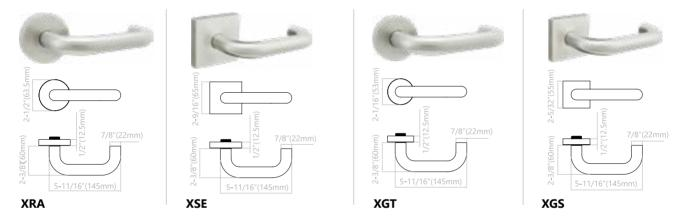
X SERIES ROSE OPTIONS

Heavy Duty Series





DESIGNER LEVERS



HEAVY DUTY MC7000 MORTISE LOCKS ANSI/BHMA Grade 1



SPECIFICATIONS

Door Thickness	1-3/4" (45mm) standard
Door Inickness	Thick Door Kits available
Backset	2-3/4" (70mm)
Handing	Specify handing for all functions
Lockcase	Field reversible without disassembly
Lever Spindle	8mm x 8mm square
Thumbturn Spindle	5mm x 5mm square
Center to Center	Lever to Cylinder: 3-7/8" (98mm) Lever to Thumbturn: 2-11/16" (68mm)
Case Size	4" x 6-1/16" x 15/16" (102mm x 154mm x 24mm)
Deadbolt	1" (25mm) throw in stainless steel
Latchbolt	3/4" (19mm) anti-friction throw
Cylinder	Schlage C keyway 6 pin mortise cylinder with 2 keys standard. Optional keyways, keying services, and IC cores available
Lockcase	Heavy gauge plated steel
Strike	ANSI stainless steel strike, 4-7/8" x 1-1/4" curved, field reversible
UL	UL listed for 3-hour fire door

FEATURES

Built with heavy-duty stainless steel components and lock body, the MC7000 Series has been engineered to exceed 1 million testing cycles for high traffic applications.

The auxiliary latch provides extra security when the door is closed, but the lock still provides emergency egress in case of crisis. Strong spring chassis, concealed boltthrough fixing and flexibility of sectional and plate trim combinations makes this a set unmatched for both beauty and strength.

CODE COMPLIANCE



ANSI/BHMA A156.13 Grade 1 Mortise Locks UL Listed for ANSI/UL10B and UL10C, CAN/ULC S104 up to 3 Hours UBC Standard 7-2 (1997) NFPA 252 NFPA 80 National Fire Protection - Fire Door Assembly NFPA101 National Fire Protection - Life Safety ANSI/BHMA A156.18 Finishes ANSI A117.1 ADA Accessibility

Description

MC7000 Series Lockcase with X Series Trim

Standard Finish

32D Satin Stainless Steel 32 Bright Stainless Steel PVD4 Satin Brass

For additional finish options not listed, contact Sales Department for MOQ and lead times



FUNCTIONS Non-Keyed Locks



MC7010 (ANSI: F01) Passage Latch

- Latchbolt operated by lever from either side at all times
- Inside lever is always free for immediate
 egress



MC7040 (ANSI: F22)

Privacy Lock with Coin Turn

- Latchbolt operated by lever from either side except when outside lever is locked by inside thumbturn
- Operating inside lever, closing door or operating outside emergency release coin turn unlocks outside lever
- Inside lever is always free for immediate egress



MC7440 (ANSI: F19)

Privacy with Deadbolt and Coin Turn

- Latchbolt operated by lever from either side
- Deadbolt operated by inside thumbturn
- Operating deadbolt locks outside lever
- Deadbolt and latchbolt operated simultaneously by inside lever and unlocks outside lever
- Operating outside emergency release coin turn unlocks outside lever



MC7025 (ANSI: F31) Exit/Communicating

- Latchbolt operated by inside lever
- Blank trim or no outside trim
- Auxiliary latch deadlocks latchbolt when door is closed



MC7176

Full Dummy with Lockcase

 Used as pull or matching trim on pairs of doors



FUNCTIONS Single Cylinder

Non-Deadbolt



MC7050 (ANSI: F04) Office and Inner Entry

- Latchbolt operated by lever unless outside lever is locked by key or thumbturn inside
- When outside lever locked, latchbolt can be retracted by key outside or lever inside
- No deadbolt; auxiliary latch deadlock latchbolt closed
- Inside lever is always free for immediate egress

MC7053 (ANSI: F04)

Office and Inner Entry with Toggle

- No thumbturn; latchbolt operated by inside lever or outside key
- Toggle always in locked position unless manually unlocked. Locking or unlocking latchbolt resets toggle to locked position
- When door is locked, auxiliary latch deadlocks latchbolt. Inside lever always allows emergency egress



MC7070 (ANSI: F05)

Classroom

- Latchbolt operated by lever from either side except when outside lever is locked from outside by key
- When outside lever is locked, latchbolt is retracted by key or by operating key and outside lever from outside or by operating inside lever
- Auxiliary latch deadlocks latchbolt when door is closed
- Inside lever is always free for emergency egress



MC7080 (ANSI: F07) Storeroom

- Latchbolt operated by key from outside or by operating inside lever
- Outside lever is always inoperative
- Auxiliary latch deadlocks latchbolt when door is closed

Deadbolt



MC7453 (ANSI: F20) Entrance with Toggle

- Latchbolt operated by lever from either side, except when outside lever is made inoperative by toggGle
- Deadbolt operated by key outside or inside thumbturn
- Key outside operates both bolts
- Operating inside lever retracts both bolts; outside remains locked
- Latchbolt is deadlocked when outside lever is made inoperative or when the deadbolt is projected. When deadbolt is retracted, lever is unlocked by toggle
- Auxiliary latch deadlocks latchbolt when door is closed
- Inside lever is always free for emergency egress

MC7438

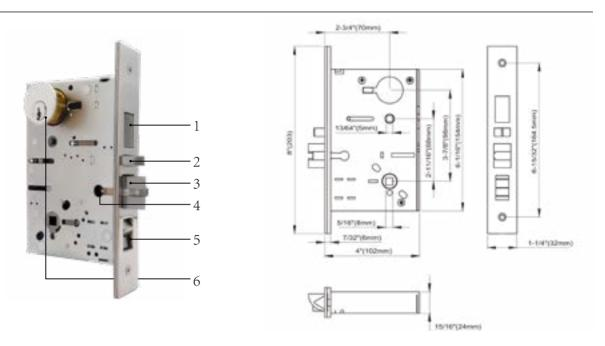
Entrance without Toggle

- Latchbolt operated by lever from either side
- Deadbolt operated by key outside or thumbturn inside
- Key outside operates both bolts
- Operating inside lever retracts both bolts; outside remains locked
- Latchbolt is deadlocked when outside lever is made inoperative or when the deadbolt is projected
- Auxiliary latch deadlocks latchbolt when door is closed
- Inside lever is always free for emergency egress



MORTISE LOCKCASE

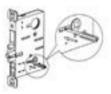
MC7000 Dimensions



- 1. 1" throw, heavy duty stainless steel deadbolt
- 2. Auxiliary latch deadlocks latch bolt when door is closed, providing extra security
- 3. Guarded, two-piece stainless steel 3/4" latch bolt projection with mechanical anti-friction tongue
- 4. Field reversible: latch direction can be easily reversed without opening lock case
- 5. When toggle switch is locked, outside lever is inoperative; when toggle switch is unlocked, outside lever is operative
- 6. 6-pin solid brass mortise cylinder

CHANGE HANDING

How to Change Handing



Remove catch screw on the chassis facing the outside and push out the block piece.

Change Latchbolt Handing



Remove fixing screw and pull latchbolt out from the lock case.



Rotate the latchbolt to the opposite direction, reinsert in lockcase and fasten with screw.

Reinsert the block piece

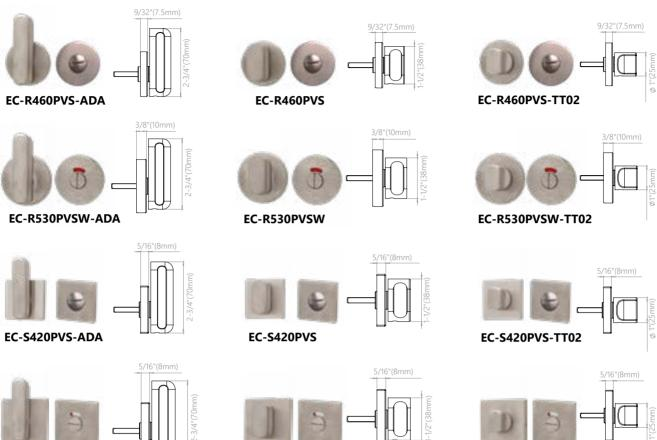
on the opposite side and

fasten the block into place.

use the fixing screw to




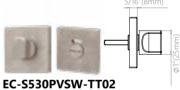
THUMBTURN AND RELEASE OPTIONS






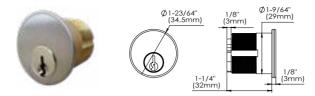
EC-S530PVSW-ADA







MORTISE CYLINDERS AND KEYS



Schlage C Keyway, 6 Pin, with Clover Cam, 2 Keys Standard Keyed Different (KD) Other Keying Services available All trims use 1-1/4" Mortise Cylinder for standard 1-3/4" door Other sizes or keyway cylinders available. Order separately

Illustration	Item Code	Description	Size	ANSI
	Mortise Cylinders			
and a	CMB105	Mortise Cylinder, Schlage C Keyway, 5 pin, L Cam	1"	E09211
	CMB1186	Mortise Cylinder, Schlage C Keyway, 6 pin, L Cam	1-1/8"	E09211
A	CMB1146	Mortise Cylinder, Schlage C Keyway, 6 pin, L Cam	1-1/4"	E09211
	CMB1386	Mortise Cylinder, Schlage C Keyway, 6 pin, L Cam	1-3/8"	E09211
	CMB1126	Mortise Cylinder, Schlage C Keyway, 6 pin, L Cam	1-1/2"	E09211
	CMB1346	Mortise Cylinder, Schlage C Keyway, 6 pin, L Cam	1-3/4"	E09211
	Dummy Cylinders			
1	CMB1140DM*	Mortise Dummy Cylinders, No Cam	1-1/4"	E09211

* Dummy function lockset does not include dummy cylinder. Dummy cylinder ordered separately if required

INTERCHANGEABLE CORE (IC) HOUSING WITH REMOVABLE MORTISE CAM

Solid Brass/ Small Format (SFIC) Housing

Standard L Cam included for MC7000 Series mortise lock

Accepts Best, Arrow and Falcon Cores

Illustration	Item Code	Description	Size	ANSI
	CMB1146-ICBA-HUS	SFIC Mortise Cylinder Housing, 6 Pin	1-1/4″	E09241
8	CMB1386-ICBA-HUS	SFIC Mortise Cylinder Housing, 6 Pin	1-3/8″	E09241
	CMB1126-ICBA-HUS	SFIC Mortise Cylinder Housing, 6 Pin	1-1/2″	E09241
	CMB1586-ICBA-HUS	SFIC Mortise Cylinder Housing, 6 Pin	1-5/8″	E09241
	CMB1387-ICBA-HUS	SFIC Mortise Cylinder Housing, 7 Pin	1-3/8″	E09241
	CMB1127-ICBA-HUS	SFIC Mortise Cylinder Housing, 7 Pin	1-1/2″	E09241
	CMB1587-ICBA-HUS	SFIC Mortise Cylinder Housing, 7 Pin	1-5/8″	E09241

INTERCHANGEABLE CORES ONLY

Solid brass plug and housing / Small Format (SFIC) Core in Best A Keyway 2 Change keys per Combinated Core – A2 System Only 1 master key or grand master key included per group/order

1 Control key per group/order 6 or 7 pin cores replace Arrow, Best, Falcon Construction or Combinated Core

Illustration	Item Code	Description	ANSI
	CMB-ICBA6-CST	SFIC Core Only, Best A Keyway, 6 Pin, Construction	E09251
	CMB-ICBA6-CMB	SFIC Core Only, Best A Keyway, 6 Pin, Combinated	E09251
	CMB-ICBA7-CMB	SFIC Core Only, Best A Keyway, 7 Pin, Combinated	E09251



X SERIES MORTISE LOCKSETS

KEYS

Illustration	Item Code	Description
	LSK-6SC-NP	Standard key Schlage C Keyway for 6 Pin, Nickel Plated
	LSK01-6SC-NS-DND	DND Nickel Silver Key, Schlage C Keyway for 6 Pin, w/"Do Not Duplicate"
	LSK06-BA-CRK	Extra Control Key for IC Core, Best A Keyway
	LSK06-BA-MK	Extra Master Key for IC Core, Best A Keyway
	LSK06-BA-GMK	Extra Grand Master Key for IC Core, Best A Keyway

KEYING SERVICES

Description	ltem No.
Service: Key Cut including Key Blank	SV-KYCT
Service: Keyed Alike (KA)	SV-KA
Service: Keyed Alike Pair	SV-KA2
Service: Keyed Alike Group (Specify Number of Keyed Alike Per Group)	SV-KA (Number)
Service: Keyed to Specific Code	SV-KS
Service: Master Keying	SV-MK
Service: Grand Master Keying with 2 or more Master groups.	SV-GMK
Service: Construction Master Keying Service	SV-CMK
Service: Great Grand Master Key	SV-GGMK

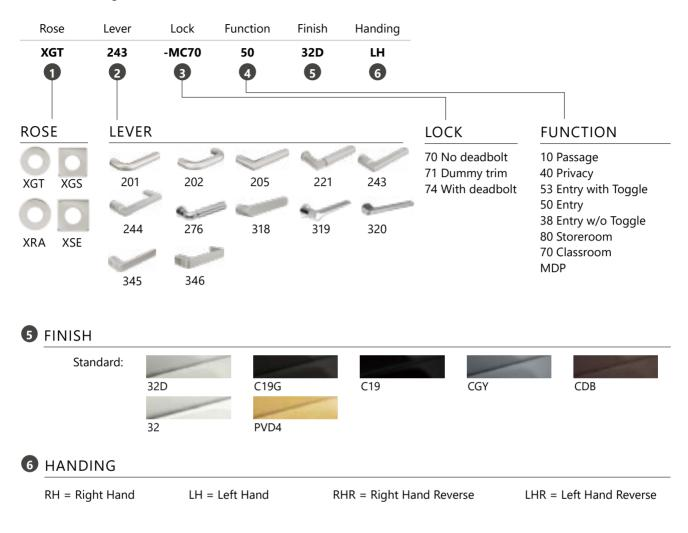
Item No.
SV-ICKYCT
SV-ICKA
SV-ICKS
SV-ICMK
SV-ICGMK
SV-ICMK

Description	ltem No.
Service: Euro Cylinder Key Cut including Key Blank	SV-СҮКҮСТ
Service: Euro Cylinder Keyed Alike (KA) - Each cylinder in the group is keyed alike	SV-CYKA
Service: Euro Cylinder Keyed to Specific Code - Cylinder is keyed to a specific code	SV-CYKS
Service: Euro Cylinder Master Keying - 2 Change Keys per Cylinder and 3 Master Keys per	SV-CYMK
Service: Euro Cylinder Grand Master Keying (2 or more MK groups included)	SV-CYGMK
Service: Euro Cylinder Master Keying, 2 Change Keys Per Cyl, and 3 Master Keys per MK	SV-CYMK



HOW TO ORDER STOCKED MC7000 SERIES MORTISE LOCKS WITH X SERIES ROSES

For leversets using the same interior and exterior lever and finish combination: Stock items have shorter lead times.





HOW TO SPECIFY NON-STANDARD MORTISE LOCKSETS

To order mortise locksets with a non-standard specifications, please list the requirements in the same sequence as below. Please see price book for parts and service upcharge.

